RACKS AND CABINETS

OUTDOOR CABINETS

FLOOR EXTERIOR CABINET IP55 **CABINET WITH 19" SWIVEL FRAME**

They come in IP55 protection class (options IP54, IP65 and IP66) with their polyurethane cast gasketed cover structure.

NTNC24UIP55-SW NTNC45UIP55-SW



FLOOR CABINETS

NETWORK CABINET 27. 36. 42 or 45U WIDTH: 600 or 800mm (24" or 32") DEPTH: 600, 800 or 1000mm 24, 32 or 40"

SERVER CABINET 42, 45 or 48U WIDTH: 800mm (32") DEPTH: 800, 1000 or 1200mm 32. 40 or 48"

URANUS SERIES / MICRO DATA **CENTER SERVER CABINETS**

ACCESSORIES

SHELF FIXED OR ADJUSTABLE 2 POINTS OR 4 POINTS

FILLER PANELS 1 TO 4U



CABLE ADMINISTRATION

HORIZONTAL CABLE MANAGEMENT 1U AND 2U

VERTICAL CABLE MANAGEMENT DOUBLE AND SIMPLEX

NITRO WRAP 3/4" 30 OR 75FT





WALL MOUNT CABINETS

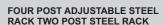


WALL MOUNT CABINETS US MADE/DOUBLE SECTION 600X600mm (24"x24") RMU: 6-9-11-16-20-23

WALL MOUNT CABINETS/SINGLE SECTION 600X600 OR 600X450 (24"x18") RMU: 6-9-12-16-20-23

NITROTEL SOHO CABINET NITROTEL SOHO SLIM CABINET

OPEN RACKS



28. 38. 42 AND 45U TIA-310D, UL APPROVED



PDU

VERTICAL MOUNT. 18 OUTLET PDU

1U HORIZONTAL MOUNT. 19 INCHES. 10 OUTLET PDU

1U HORIZONTAL MOUNT. 19 INCHES



POWER MANAGMENT

- MINI DC UPS HFC/FTTH **APPLICATIONS**

- OPTIONS 37WH TO 97WH. **OUTPOST 5,9 AND 12V + USB**



END TO E N D SOLUTIONS

INNOVAT

VE PRODUCTS

TRUS T ED PARTNER

COMPETITIVE P R ICING

PROVEN PREF O RMANCE

LIFE T IME WARRANTY

ULC E RTIFIED

ET L VERIFIED

Nitrotel is a leading industry manufacturer of High Quality, Network Physical Infrastructure Solutions. Our offer includes a range of copper, fiber and racks and cabinet solutions to fit the needs of all type of applications and markets such as:

Data Centers

LINE CARD

WE HELP YOU STAY CONNECTED!

- **Enterprise Networks**
- Broadband Infrastructure FTTH
- Outside Plant

Our company value chain includes business partners such as: Distributor channels, Systems Integrators, local sales representatives, engineers and designers, which will support directly or indirectly all of our customer needs.

AISLE CONTAINMENT SOLUTION

- 4 TO 24 CABINETS, SEVERAL CONTROL ACCESS TYPES - THEY ARE MODULAR, EXPANDIBLE AND CUSTOMIZABLE



COLO CABINETS

within the rack.

SERVICE PROVIDER COLOCATION CABINETS

Divided into four compartment configuration (2 or 3 optional) Perforations on front and rear door enable optimum airflow up to 78%

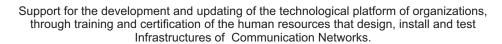
Robust steel frame makes static loading capacity up to 1200kg

Opening angle over 130 degree can be achieved with front door and rear door.









CERTIFICATIONS & WARRANTY

ALL OUR PRODUCTS ARE UL CERTIFIED, ETL VERIFIED AND HAVE A MANUFACTURER LIFETIME WARRANTY

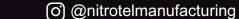














Enterprise Networks FIBER OPTIC

OUTDOOR CABLE

DRY CORE STRANDED LOOSE TUBE. HDPE

SINGLE JACKET STEEL ARMORED DOUBLE JACKET STEEL ARMORED SINGLE JACKET

2, 4, 8, 12, 36, 48, 72, 96, 144

MM: OM1, OM2, OM3, OM4 SM: G652B, G652D, G655

INDOOR AND INDOOR-OUTDOOR CABLE

INDOOR / OUTDOOR DISTRIBUTION **CABLE TIGHT BUFFER**

FIBERS: 2-4-8-12-24-48 MM: OM1. OM2, OM3, OM4 SM: G652D, G657A1, G657A2, G655 JACKET: LDPE OR LSHZ

INDOOR DISTRIBUTION CABLE THIGH BUFFER

FIBERS: 2-4-8-12-24-48 MM: OM1. OM2, OM3, OM4 SM: G652D, G652D, G655, G657A1/A2 JACKET: OFNR, OFNP OR LSHZ

FTTH DROP & ADSS

DROP OPTICAL CABLE BOW-TYPE CABLE BOW-TYPE SELF SUPPORTING

FIBERS: 1-2 TYPE: G657A1-G657A2

ALL DIALECTRIC SELF-SUPPORTING CABLE (ADSS)

SPAN: 100/200, 400

FIBERS: 6-8-12-24-36-48-72-96-144

ALL DIELECTRIC SELF-SUPPORTING **CABLE (ASU)**

SPAN: 80/100 FIBERS: 6-12-24 SM: G652B, G652D, G655

DOME & INLINE ENCLOSURE

MINI INLINE SPLICE CLOSURE 2 PORTS, 24 SPLICES INLINE **SPLICE CLOSURE 4-6-8 PORTS** 48, 72, 96 OR 144 SPLICES

MINI DOME OPTIC - SPLICE CLOSURE 4 IN -OUT PORTS, 48 SPLICES

DOME SPLICE CLOSURE 4, 5 OR 7, 6 IN -OUT PORT, 48, 72, 96 OR 144 SPLICES

COPPER NETWORK CABLE

CAT 5E UTP OR FTP CAT 6 UTP OR FTP CAT 6A UTP OR FTP JACKET OPTIONS: CM, CMR, CMP LSZH UL AND ETL TEST



PATCH PANEL

PRE-CONFIGURED 24 OR 48 PORT UTP CAT5E. CAT6 OR CAT6A FTP CAT5E, CAT 6 OR CAT6A

MODULA BLANK PATCH PANEL 24 OR



OPTICAL DISTRIBUTION FRAME (ODF)

FIBER DISTRIBUTION PANEL

RMU: 1-2-3-4

ADAPTER PLATES: 6, 8 OR 12 SC OR LC SIMPLEX, DUPLEX OR QUAD

BASIC DISTRIBUTION

FRAME:

24 OR 12 SC SIMPLEX 24 LC DUPLEX

ADAPTER COLORS: BLUE, AQUA OR GREEN

ADAPTERS & CONNECTORS

FIBER OPTIC ADAPTER

CONNECTORS: LC, SC, ST, FC SIMPLE, DUPLEX, QUAD

LC FAST CONNECTOR SX SIMPLEX, DX DUPLEX, UPC OR APC

SC-FAST CONNECTOR SC/APC SC/UPC



OPTICAL TERMINATION BOX (OTB)

INDOOR FIBER OPTIC TERMINATION **BOX IP-66**

PORTS: 2. DROPS: 4-8-16 ADAPTER CONNECTOR: SC UPC OR APC

OUTDOOR OPTICAL TERMINATION

BOX IP-66 PORTS: 2 OR 4. DROPS: 8. 16 OR 24 ADAPTER CONNECTOR: SC UPC OR APC

OUTDOOR OPTICAL TERMINATION

PORTS: 2 OR 4, DROPS: 8, 16 OR 24 ADAPTER CONNECTOR: SC UPC OR APC

FUSION SPLICER

SINGLE CORE FIBER ALIGNMENT SYSTEM (PAS)

SIMULTANEOUS X AND Y VIEWS (380 X MAGNIFICATION) AUTO CHECK END FACE OR FIBER AUTO CALCULATE SPLICING LOSS

SPLICE FIBER IN 7 SECONDS

HIGH SPEED IMAGE PROCESSING TECHNOLOGY AND SPECIAL PRECISION POSITIONING TECHNOLOGY

WIDE USED FOR SM AND MM QUANT. FIBER AND MORE

PLUG AND IACK

JACK 180 DEGREES CAT5E, CAT6 OR CAT6A UTP OR FTP OPTIONS

PLUG UTP OR FTP CAT5E OR CAT6 PASS-THROUGH OR STANDARDS

PLUG MPTL CAT6 OR CAT6A, UTP





EXTERIOR ENVIRONMENT COPPER CABLE

CAT5E SF/UTP CABLE

CAT5E, CAT6 OR CAT6A, EXTERIOR OR DIRECT BURIAL

UTP OR FTP CABLE OPTIONS





JUMPER & PIGTAILS & MPO

JUMPERS 2 OR 3MM, DUPLEX OR

CONNECTORS SC, LC, ST OR FC, **OPTIONS** PC, UPC OR APC FERRULE

GLASS: MM OM1. OM2. OM3. OM4 **SM:** G652D OR G657A1 **LENGHT:** 1,2,3,5,10M

PIGTAILS 900 UM, 2MT CONNECTORS SC, LC, ST OR FC, **OPTIONS** PC, UPC OR APC FERRULE GLASS: MM OM1 OM2, OM3, OM4. SM: G652D OR G657A1

MEDIA CONVERTER

1000 MBS TO 10/100/1000 T(X) 2 FIBER OR 1 FIBER (WDM) SC MM OR SW (10, 20, 40 OR 80KMS)

10 GBS TO 10/100/1000/10000 T(X) 2 OR 1 FIBER (WDM) SC MM OR SM (10, 20, 40 OR 80KMS)

TRANSCEIVER SFP 1 GBS (EMPTY) 10/100/1000 BASETX

SFP (1GB) OR SFP+ (10GB) TRANSCEIVER DUPLEX/ SIMPLEX LC MM OR SM (10, 20, 40 OR 80KM)

TEST EQUIPMENTS

OPTICAL POWER METERS (OPM) AND OLTS

REFLECTOMETERS OTDR PON, LAN AND WAN

VIDEO SCOPES




TOOLS

CLEAVERS 0.5 OR 1.5 DEGREES

VISUAL FAULT LOCATORS 5MW TO 25 MW

CLEANING ACCESSORIES



PATCH CORD

LENGTHS (FT): 1, 2, 3, 5, 7, 10, 15, 25, 30, 50, 75, 100

COLORS: BLUE, WHITE, GRAY, BLACK, RED, YELLOW, PURPLE,

> CAT5E, CAT6 OR CAT6A UTP OR FTP. SLIM 28 AWG OR STANDARD (24 AWG)



TOOLS COPPER

DUAL-MODULAR CRIMPING TOOL NITROTEL EZ

TERMINATION TOOL FOR 180 DEGREE SERIES KEYSTONE JACK

PUNCH DOWN, PASS-TROUGH. STRIPPING AND TESTER





